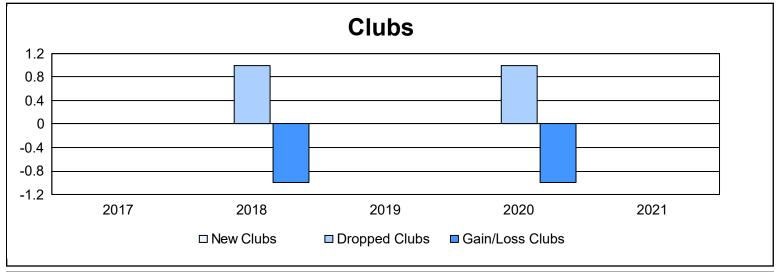
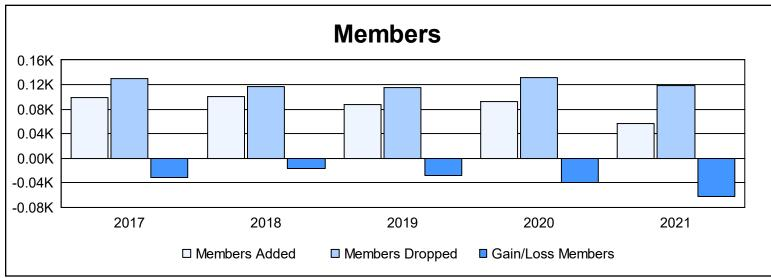
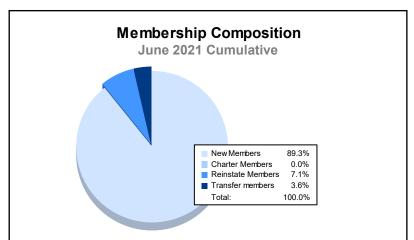
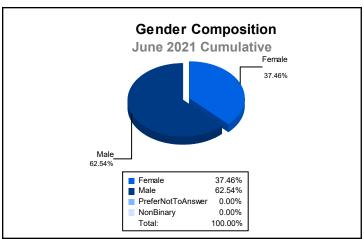
District 6 W As of June 2021 Cumulative

Year	New Clubs	Dropped Clubs	Gain/ Loss Clubs	New Members	Charter Members	Reinstate Members	Transfer Members	Total Member Added	Total Members Dropped	Gain/ Loss Members
2016-2017	0	0	0	92	0	6	1	99	130	-31
2017-2018	0	1	-1	87	0	6	8	101	117	-16
2018-2019	0	0	0	72	0	10	5	87	115	-28
2019-2020	0	1	-1	80	0	8	5	93	132	-39
2020-2021	0	0	0	50	0	4	2	56	119	-63
Average	0	0	0	76	0	7	4	87	123	-35









MBR0065 Page 2 of 2 8/17/2021 9:41:03AM